



My Miniature Fairytale: Now it's your turn to write and illustrate your very own fairytale.




My Miniature Adventure: Write an adventure story, setting it in an interesting location.



My Miniature Library Inside pages



My Miniature Mystery: Write a mystery story. Give your character a puzzle to solve or a secret to uncover, finding clues along the way.



My Week: Create a journal, writing or drawing what you do each week! If you want to make more journals, simply cut and fold more strips of scrap paper.

	MY WEEK by date		onday	Tues	day	Wedn	esday	Glue to underside of next page
Thu	rsday	Friday		Saturday		Sunday	Next week	

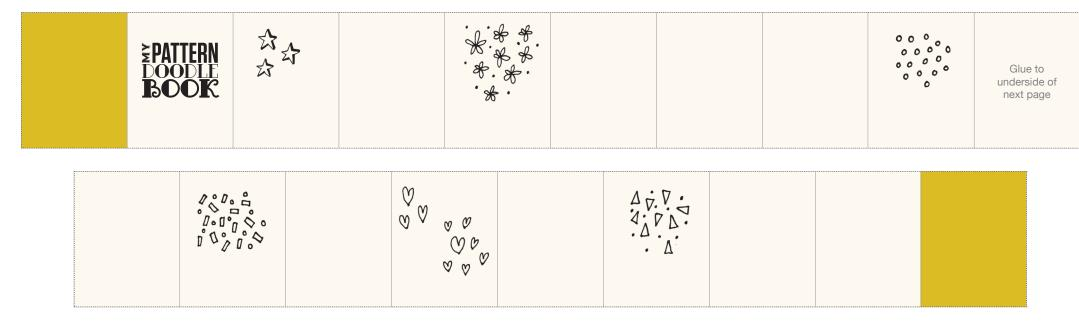
My Miniature Library Inside pages



The Story of My Life: Write a book that's all about you, draw a selfie and pictures of what your house and school look like.

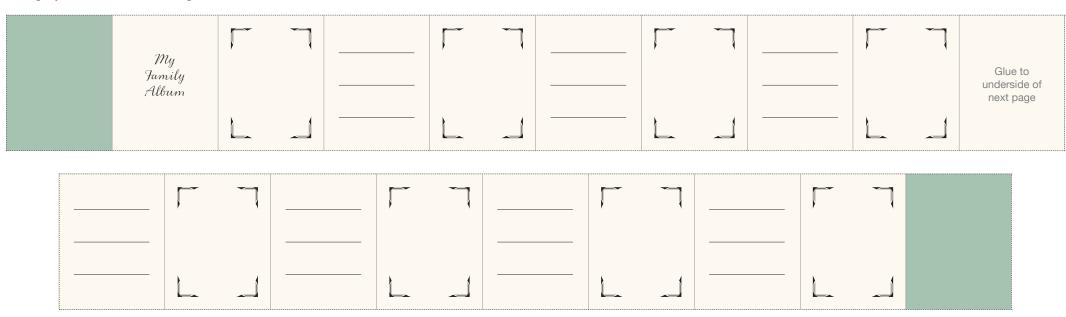
The Story of My Life	My name is	My age is	My birthday is on	My star sign is	I live in	I live with	Glue to underside of next page
I go to school at	My favourite thing to do is	super	nad a power uld be	When up i'd		secret ut me	

My Pattern Doodle Book: Fill these pages with your own pattern designs and doodles, and colour in those provided.






My Family Album: Create a little picture album of your family and pets, drawing tiny sketches of each and adding their names.




My Tiny Treasures: Add pretty stickers, sequins and tiny pressed flowers. Cut mini pictures from magazines to make a collage, or do a coin rubbing.





Use these books for whatever you like – you could write a story, draw pictures or make a scrapbook.



How about writing a special story or diary for your dolls?

